


ESS Phase 3 *"Draft ESS"* Public Consultation Summary

www.burnaby.ca/ess-input



Version 8 2016 August 26



Are We Headed in the Right Direction?

Table of Contents

High	hlights	1
	Overall – ESS and CEEP	1
	Draft Environmental Sustainability Strategy (ESS)	1
	Draft Community Energy and Emissions Plan (CEEP)	2
1.	Introduction	3
	A Draft Plan for Burnaby's Green Future!	3
	Are We On the Right Track?	3
2.	Three Phases of ESS Public Consultation	3
3.	The ESS Framework	5
4.	Community Energy and Emissions Plan (CEEP)	5
5.	Objectives	
6.	Approaches	6
	16 Events	6
	10 Stakeholder Workshops/Meetings and Special Events	7
7.	Techniques	9
8.	Results	11
	Total People Engaged	11
	ESS Feedback	12
	CEEP Feedback	
Арр	pendix A. The Mix of Techniques Used at Each Event	27
Арр	pendix B. Hard Copy Version of "My Draft ESS" Questionnaire	29
Арр	cendix CHard Copy Version of "My Draft CEEP" Questionnaire	
Арр	pendix D. Who Answered the Questionnaires	62
Арр	pendix E. Additional CEEP Questionnaire Responses	63



Phase 3 "Draft ESS" Public Consultation Summary

Highlights

Phase 3 public consultation took place over **three months** between **March 16** and **June 16**, **2016**. Phase 3 shared **two draft reports**, the *Draft Environmental Sustainability Strategy* (ESS) and the *Draft Community Energy and Emissions Plan* (CEEP), with the public to check and see if they were *"headed in the right direction"* before being submitted to Council for approval. **A variety of approaches and techniques** were used to make sure input was received from **a broad cross-section of the community** and that there was good representation from **a variety of age groups** among the public, with the ESS team targeting groups that are harder to engage like youth.

Overall – ESS and CEEP

- Overall, the engagement was **positively received**, with a **high response rate** and **strong interest** at the **16 events** attended.
- Phase 3 had two streams awareness and engagement.
- Over **5,600 people** were made aware of the ESS/CEEP and over **580 people** were engaged to provide feedback.
- Over **350 online questionnaires** were completed.
- Over **1,200 ideas** were collected from the public in total with a high number of comments expressing general support or specific reasons for supporting the two plans.
- Over **40 staff** participated in two phase 3 workshops and contributed **over 400 ideas**.
- The input collected from Phase 3 was used to create the **Final ESS Report** and **the Final CEEP Report**, before they are submitted to Council for approval.

Draft Environmental Sustainability Strategy (ESS)

- 17% of people engaged had previously been involved in the ESS process and 83% were new to the ESS process.
- All 10 draft ESS goals had a **significant level of interest** (number of responses) and there was relatively little spread between each of the goals, when ordered from highest "*Move*" to lowest "*Prosper*".
- There was a high level of support (ranging from 87% to 99% support) for each of the 10 draft ESS goals and 49 draft ESS strategies.



- Specific priorities in the ESS comments included **protection of greenspace**, **improving walkability and bike-ability**, and **recycling and waste reduction** (with all three of these and many others having linkages to the CEEP as well as the ESS).
- The majority of the ESS comments showed a high level of comfort with the "goals" and "strategies" contained within the Draft ESS.
- Most of the detailed ESS comments put forward changes to "suggested actions".
- As a result, the public input from Phase 3 confirmed the **Draft ESS is heading in the right direction overall** and there will likely only be **modest changes** made to the ESS with the majority of changes likely being made to "suggested actions" in the Final ESS.

Draft Community Energy and Emissions Plan (CEEP)

- Engagement on the CEEP was **more modest** than for the ESS, as anticipated.
- 94% of people responding said they were "very" or "somewhat" **well informed** about climate change.
- Even with this high level of awareness, 53% said they learned something new about Burnaby's emission and 34% said they learned something new about the challenges Burnaby is facing. This suggests that continuing to provide information about Burnaby's existing conditions and challenges should be an important component of the CEEP going forward.
- 80% of people responding said they would **support the unique approach proposed of setting two targets** "City Only" and "City Plus Others".
- **People responded positively to the level of the targets** (64% support for the "City Only" and 82% for the "City Plus Others") even if they had concerns that it did not go far enough (likely an indication that it is still better to have a target even if they think it is less than ideal). This is shown by the higher level of support for the "City Plus Others" target.
- Many wide ranging discussions were held about the different and conflicting considerations in setting targets. Some people acknowledged the need for strong action, while others recognized the challenges of getting all levels of government to take coordinated action and getting people to change their behaviour.
- Overall, there was a **very high level of support for the draft CEEP strategies** (ranging from 74% to 100% support).
- As a result of the input collected, some changes were made to the Final CEEP report like **using the ESS themes** of *Live, Move, Build, Conserve,* and *Manage* to better align with and support the ESS.




1. Introduction

A Draft Plan for Burnaby's Green Future!

The Environmental Sustainability Strategy (ESS) is a plan for Burnaby's "green" future. It completes the trilogy of sustainable city policies - environmental, social and economic. The ESS will help to define how the city can evolve and build on its strengths to become an even more vibrant, resilient and sustainable community, integrated with healthy ecosystems.

Are We On the Right Track?

Before submitting the ESS to Council for adoption, the City carried out Phase 3, the third and final phase of consultation, to check in with the community to see if we were on the right track. Phase 3 was started in March 2016, beginning with the release of the Draft ESS.



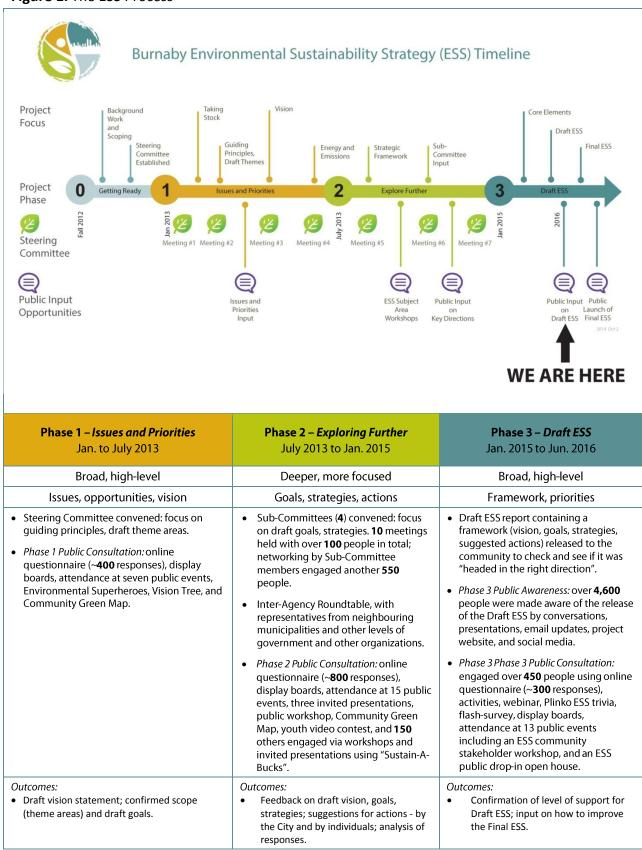
This report summarizes the approaches used, the events attended, and the results collected - the key messages heard from the community during Phase 3.

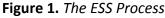
2. Three Phases of ESS Public Consultation

As shown in **Figure 1** (next page), Phase 1, *"Issues and Priorities"*, took place between May and June 2013 and focused on raising awareness about the ESS process, invited feedback on the proposed scope of the ESS, and identified issues and opportunities. Input from Phase 1 was used to create a draft ESS framework of a vision, supported by ten goals and supporting strategies. A summary of the Phase 1, *"Issues and Priorities"*, can be found at <u>www.burnaby.ca/ess-input-summary</u>.

Phase 2, *"Exploring Further"*, took place between March and July 2014, presented the draft ESS vision and goals to the community for feedback, and asked for ideas for actions. Input from Phase 2 was used to refine and complete the Draft ESS framework (vision, goals, strategies, suggested actions) as summarized in **Figure 2** (page 5). A summary of the Phase 2, *"Exploring Further"*, can be found at <u>www.burnaby.ca/ess-input-summary-2</u>.









3. The ESS Framework

The draft ESS framework, as shared with the community in Phase 3, had four layers, with each level being supported by more detail in the level below, as shown in **Figure 2** (below). Moving from the highest level to the most detailed level: there is one vision, 10 goals, 49 strategies and 151 suggested actions.

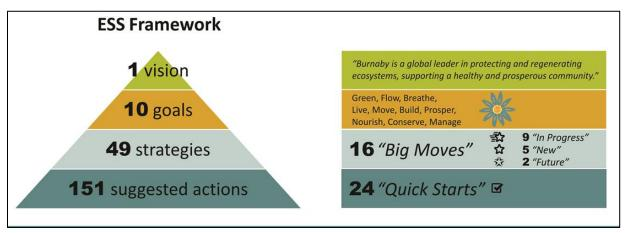


Figure 2. Summary of Draft ESS Framework

Phase 3 ESS public consultation shared this draft framework with the community in a variety of ways, as described in this report.

4. Community Energy and Emissions Plan (CEEP)

Phase 3 also included sharing the *Draft Community Energy and Emissions Plan* (CEEP), a separate but supporting strategy for the Draft ESS.

Burnaby's Draft CEEP is a plan to reduce the community's overall energy use and greenhouse gas (GHG) emissions, in order to address climate change, improve local air quality, save money, and improve livability and health. The Draft CEEP supports many of the goals of the ESS, as well as the Economic and Social sustainability strategies. In order to take advantage of these synergies, the Draft CEEP framework, consisting of GHG reduction targets and supporting strategies in four sectors, was shared with the public alongside the ESS. This also allowed for presenting the CEEP within the broader sustainability context provided by the ESS, and engaging a broader spectrum of the community.

5. Objectives

The objectives for Phase 3 were to:

• Celebrate the process to date (extensive consultation, collaborative effort, culmination of 'good work').



Phase 3 "Draft ESS" Public Consultation Summary

- Share the Draft ESS Report framework (vision, goals, strategies and suggested actions) and priorities (*"Big Moves"* and *"Quick Starts"*).
- Confirm that the Draft ESS Report is on the right track, or make corrections, if needed.

The objectives for the *Draft CEEP* consultation were to:

- Introduce the CEEP.
- Seek public feedback on the draft strategies for four sectors *Buildings, District Energy, Transportation* and *Solid Waste*.
- Confirm that draft approach, targets, and strategies are on the right track, or make corrections, if needed.

6. Approaches

To achieve these objectives, Phase 3 public consultation had two streams – *awareness* and *engagement*.

Awareness focused on communicating about the Draft ESS and Draft CEEP, and promoting the opportunity to provide feedback, including in person conversations at public events, presentations, website material, social media and peer-to-peer networking.

Engagement involved obtaining formal responses from the public and stakeholders, from activities and small group discussions at workshops and public events, and from online questionnaires and written comments.

16 Events

The Draft ESS and Draft CEEP were shared with the community at 16 events including six public community events and 10 stakeholder workshops and special events. A range of methods was used to engage a broad spectrum of the public, including interactive activities, display boards, handouts, and online questionnaires. The events took place at a variety of locations across the city, and were attended by people of a variety of ages, demographics and cultural backgrounds (as listed in **Table 1**, next page, and in more detail in



SFU Science Rendezvous

Appendix A). Both the ESS and CEEP were profiled at 11 events, while the remaining five events focused on one project or the other.



Table 1. List of ESS Phase 3 and CEEP Public Consultation Events

The six public community events are shaded darker and the 10 stakeholder workshops are shaded lighter.

Event Name, Date	Location	Type of Event	Project Focus
Burnaby Board of Trade, Environment Committee, March 16 th	Metrotown	Meeting	ESS
BCIT Engineering Class March 17 th	BCIT Burnaby Campus, Central Burnaby	Workshop	CEEP
BCIT Construction and Environment Students, March 30 th	Online	Workshop	CEEP
ESS Stakeholder Workshop April 6 th	Alan Emmott Centre, Edmonds	Workshop	ESS, CEEP
BCIT Open House April 8-9 th (2 days)	BCIT Burnaby Campus, Central Burnaby	Public Event	ESS, CEEP
Burnaby Youth Sustainability Network, General Meeting April 11 th	Burnaby Mountain Secondary School, NE Burnaby	Workshop	ESS
CEEP Stakeholder Workshop April 13 th	Alan Emmott Centre, Edmonds	Workshop	CEEP
ESS Public Open House, April 20 th	Alan Emmott Centre, Edmonds	Public Event	ESS, CEEP
BBOT State of the City Address April 26 th	Grand Pacific Hotel, Central Burnaby	Special Event	ESS, CEEP
SFU Science Rendezvous, May 7 th	SFU Burnaby Campus	Public Event	ESS, CEEP
BBOT Green Talks, May 13 th	Fortius Health Centre, Central Burnaby	Special Event	ESS, CEEP
Great Salmon Send-Off, May 14 th	Stoney Creek Elementary School, NE Burnaby	Public Event	ESS, CEEP
Woman2Warrior Race, May 15 th	Swangard Stadium, Metrotown	Public Event	ESS, CEEP
Urban Development Institute Burnaby Committee Meeting, May 19 th	Burnaby City Hall, Central Burnaby	Meeting	ESS, CEEP
Environment Festival, May 28 th	Burnaby City Hall, Central Burnaby	Public Event	ESS, CEEP
Moscrop Environment Week, June 16 th	Moscrop Secondary School, Central Burnaby	Workshop	ESS, CEEP

10 Stakeholder Workshops/Meeting and Special Events

10 events¹ were attended involving meetings, workshops and special events to engage specific segments of the community – high school students, post-secondary students, the business community and other community stakeholders (noted with lighter green shading in **Table 1**, above). These groups included the Burnaby Board of Trade, Burnaby Youth Sustainability Network, BCIT students, high school students, and the Urban Development Institute.

¹ Two events focused on the ESS, three events focused on the CEEP, and five profiled both.



More Photos



Environment Festival, May 28th



Burnaby Youth Sustainability Network, April 11th



BCIT Engineering Class, March 17th



Woman2Warrior Race, May 15th



BBOT State of the City Address, April 26th



Workshops were also held with groups of diverse stakeholders who had previously provided input in a stakeholder forum in earlier phases of the ESS and CEEP processes. Generally, these events involved a presentation, followed by interactive small group discussions, or "flash-survey" activities for larger groups. These events are also summarized in **Table 1** (on page 7) and in **Appendix A**.

7. Techniques

The white rows of **Table 2** (below), show the techniques that had been used successfully in earlier phases that were used again in Phase 3. Techniques unique to Phase 3 are shaded green in **Table 2** (below). The mix of these different techniques used at each event is listed in **Appendix A**.

AWARENESS	
Conversations	Short chats at public events about the ESS process and what the project is about.
Presentation	Presentations that featured information on the Draft ESS and/or Draft CEEP frameworks, process and next steps.
Plinko Trivia Game	Large Plinko rack used to engage people and select ESS-related trivia questions.
Email Updates	Updates sent to the over 450 people who had subscribed to the ESS e-mail list for project updates.
Website	www.burnaby.ca/ess-input - includes background info and links to events, documents and activities.
Twitter Impressions	Text and photos issued live from events while they were happening.
InfoBurnaby	Cover story on the ESS and CEEP in the spring 2016 issue. InfoBurnaby is issued to over 96,000 homes and businesses in Burnaby.
INPUT	
Information Displays and Brochures	Display boards used at public events.
Webinar	Virtual meeting hosted online that included PDF information displays, hot-dotting activities, and small group discussions.
<i>"My Draft ESS</i> " Questionnaire and <i>"My Draft CEEP"</i> Questionnaire	Online questionnaires, mobile versions taken to events on iPads.
Hot-Dotting Display Panels	Green dots were used to mark items of support and red dots were used to mark items of concern. Comments about concerns were also recorded.
Facilitated Small Group Discussions	Facilitated small-group discussions in which participants shared their ideas.
Flash-Survey	Interactive game to collect input on the 10 draft ESS goals, supporting strategies and suggested actions.
CEEP CAN Tool	Interactive community energy and emissions computer model.
Scrawl Wall	People were asked to put text and images to tell us about their ideas for what they liked, are doing and how to engage in a Green Burnaby.
Eco-Kids-Crafts	Kids' craft table using recycled materials, to engage children while parents participated in other activities.
Green Map	Large air photo map to engage people and mark homes and places of work in Burnaby.
Community Engagement Staff	City staff who assisted at events.

 Table 2. Summary of Techniques Used in Phase 3 Public Consultation



For Phase 3, a number of new techniques were also used that were unique to Phase 3, as described below.

Plinko Trivia Game – This was an activity geared towards children, but adults were also welcomed to try it! The player inserts a wood disk in the top of a board with pegs, and the disk bounces down the pegs into one of five slots at the bottom. This was used to select cards with trivia questions related to the ESS and CEEP material. Promotional 'eco-pens' were offered as prizes. Children enjoyed the hands-on activity of watching the disks drop, as well as answering the questions, and it allowed other staff an opportunity to engage their parents/guardians in a more formal conversation or to complete an online questionnaire.



Webinar – A distance-based-learning class at BCIT, *"Introduction to Community Energy and Emissions Planning"* (CESA 5110), was engaged using an online webinar, which included sharing a slide deck, interactive brainstorming by the students, and small group work.

"My Draft ESS" and *"My Draft CEEP"* Online Questionnaires - The Phase 3 *"My Draft ESS"* questionnaire (see Appendix B) was shorter compared to Phase 2, since Phase 3 engaged people at a higher level check-in to complete the process. The Phase 3 *"My Draft ESS"* questionnaire began with introductory material, and then allowed selecting one or more of the 10 draft ESS goals. People were then asked to review a one-page summary of the goal, strategies and suggested actions, then respond with their "level of support", and to provide any general comments. A final page asked about their relationship to Burnaby and optional contact information to enter the prize draw.

The *"My Draft CEEP"* questionnaire was longer since it was the first time the draft CEEP material was shared with the public (see **Appendix C**). In each section, background information was provided and responses were invited. It began by presenting information about "Burnaby Today" (baseline energy use and emissions), then draft emissions reduction targets, followed by draft strategies for each of four sectors.

Flash-Survey – At some public events a poster version of the *"My Draft ESS"* questionnaire was provided as a "flash-survey". Each poster focused on one of the 10 ESS themes and included a goal, strategies and suggested actions for that theme. Underneath was the same "level of support" scale (strongly support, support, neutral, oppose, strongly oppose, don't know) used for the online survey, and participants were invited to place dots in the space corresponding to their reaction to the material.



CEEP Can Tool – The Draft CEEP was based on applying a science-based emissions model to examine Burnaby's current emissions and possible scenarios for reducing emissions. It is an interactive model where different strategies for reducing emissions can be chosen (toggled on or off), and the effects on overall community emissions are shown graphically. Costs of the strategies are also estimated at a high level. The model was used in earlier phases of the CEEP, to engage the project steering committee, the ESS Steering Committee, and community stakeholders. During Phase 3, the model was shared with workshop participants and the public during one of the events (SFU Science Rendezvous). It has proven to be a successful way to illustrate the effects of different types of emissions reduction strategies, and to focus discussion in a meaningful way.



The CEEP CAN Tool set up at the SFU Science Rendezvous event

For a description of the other techniques used previously in Phase 2, please see the summary of the Phase 2, *"Exploring Further"*, public consultation located at <u>www.burnaby.ca/ess-input-summary-2</u>.

8. Results

Total People Engaged

Over 5,600 people became aware of the release of the *Draft ESS* and *Draft CEEP* and over 580 people were engaged and provided feedback on the two draft reports during the Phase 3 public consultation, as shown in **Table 3** (next page). As shown in **Appendix D** the people who answered the questionnaires were from a broad range of age groups (with the exception of youth who were engaged directly through two youth specific workshops) and were mainly



people who live and work in Burnaby but also included people who go to school in Burnaby, have some other reason for coming to Burnaby, and City of Burnaby employees.

	Number of People												
	Awareness (Contacted)						Engagement (Input)						
	Conversations	Presentations (less conversations)	Email Updates	<u>www.burnaby.ca/ess-input</u>	Twitter Impressions	Sub-Totals	InfoBurnaby	Activities	Flash-Survey	Discussion	Questionnaires	Sub-Totals	
CEEP	20			234	766	1,020	✓	78			37	115	
ESS	406	424	453	1,857	1,496	4,636	✓	116	28	7	317	468	
TOTAL	426	424	453	2,091	2,262	5,656	96,000	194	28	7	354	583	

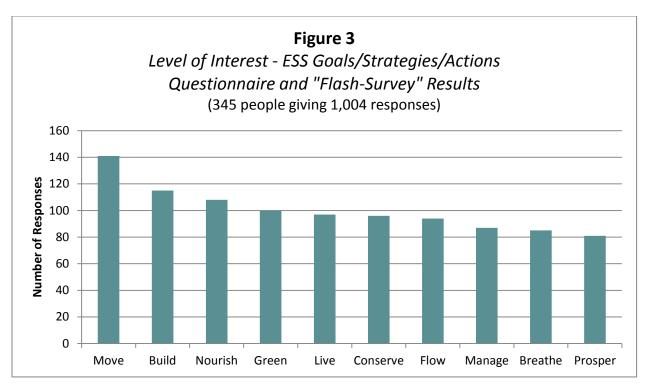
Table 3. Summary of people contacted and engaged during Phase 3 public consultation.

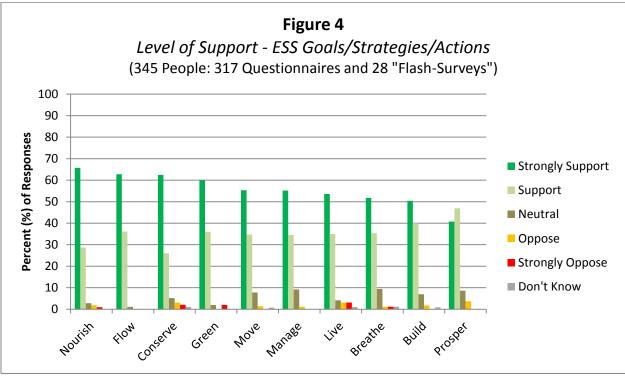
ESS Feedback

Each of the 10 draft ESS goals received strong interest (number of responses) as shown in **Figure 3** (next page), with *Move, Build*, and *Nourish* ranked at the top. There was a high level of support (ranging from 87% to 99% support) for the 10 draft ESS goals, 49 draft ESS strategies, and suggested actions, as shown in **Figure 4** (next page), based on the completed online *"My Draft ESS"* questionnaires and a "flash-survey" activity completed at the BBOT Green Talks event².

² The Green Talks responses are included here since the activity was structured in the same way as the online questionnaire: at the bottom of posters for each of the ESS theme areas (goal, strategies, actions), a grid with level of support was provided and respondents were asked to place dots in the applicable "support-oppose" category.

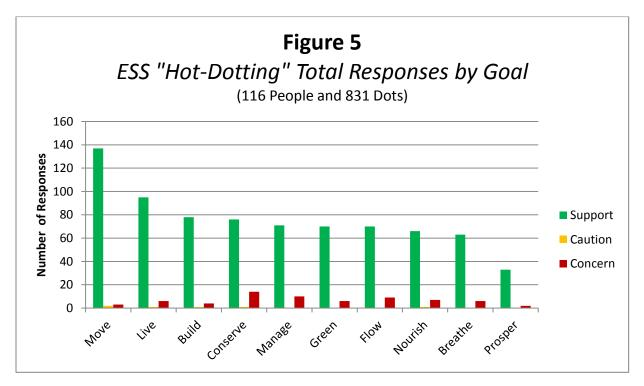






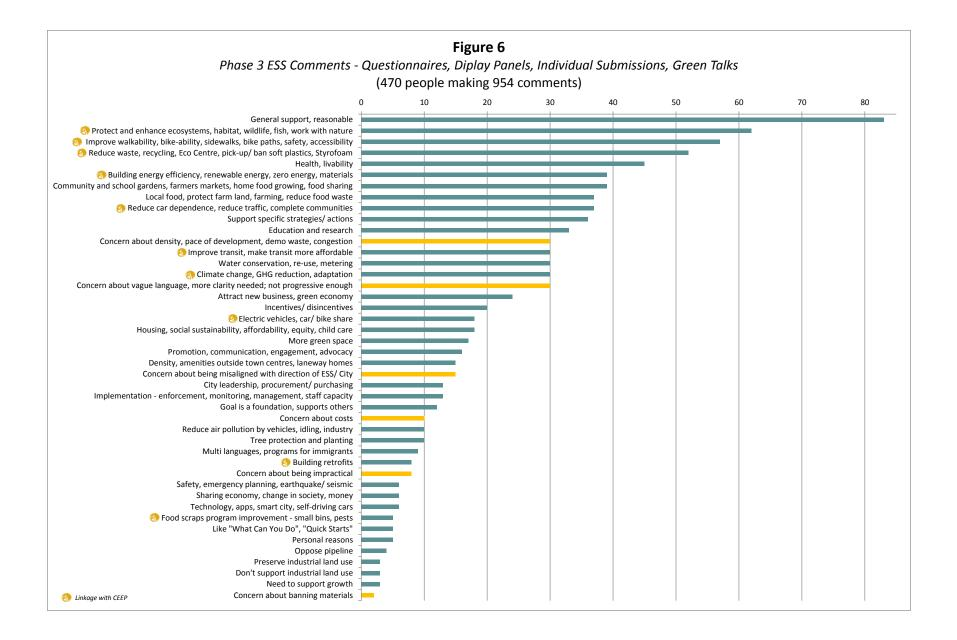


In addition to the "My Draft ESS" online questionnaire and "flash-Survey" feedback on the draft ESS goals, strategies and suggested actions was also collected at the workshops using a "hot-dotting" activity. People were invited to place green dots beside items they "support", yellow dots beside items of "caution" and red dots next to items of "concern". The results of the "hot-dotting" activity, shown in **Figure 5** (below), shows similar results to the "My Draft ESS" online questionnaire and "flash-survey" results – high levels of support for all of the 10 draft ESS theme-based goals and *Move, Live* and *Build* having the highest levels of support.

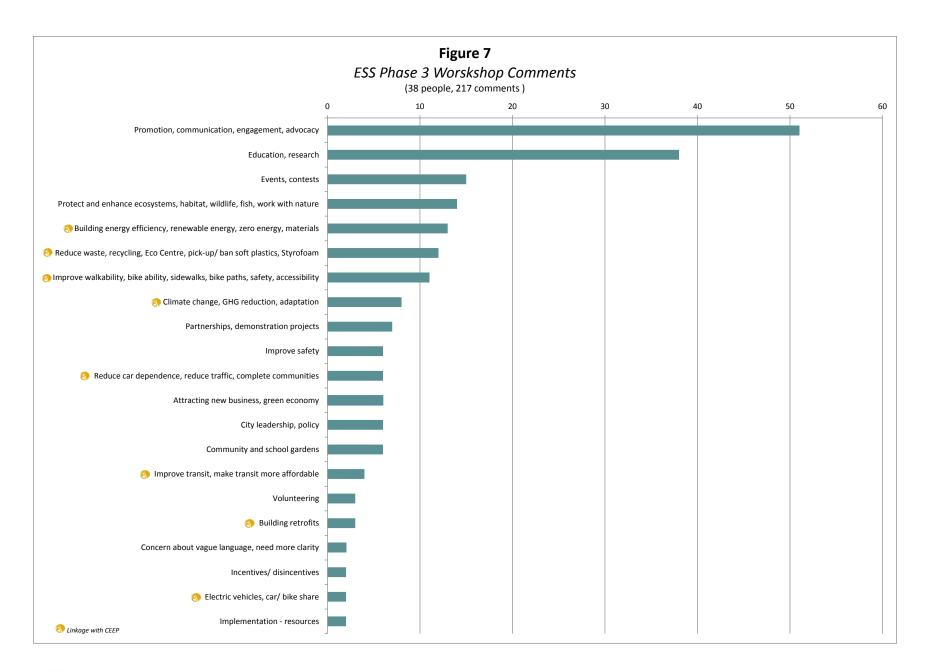


In addition to indicating level of support, the *"My Draft ESS"* questionnaire and interactive activities provided opportunities for people to provide comments. The comments were categorized as in **Figure 6** (next page). Some comments expressed general support and personal values (reasons for supporting the plan), while many also expressed priorities and areas where the City could continue to improve. This summary demonstrates interest in a wide array of topics related to sustainability, with protection of greenspace, improving walkability and bike-ability, and recycling and waste reduction among the top priorities. **Figure 6** also notes which of these topics have a direct connection or linkage to the CEEP (10 in all), which include many of highest ranking topics in terms of level of response, illustrating the close interrelationship between these two plans. Although there were a few areas of concern (shaded as orange bars in **Figure 6**), the large majority of comments were positive and constructive and are related to elements of the plan which will allow for action on the topics of interest.











Comments resulting from workshops, specifically the ESS Community Stakeholder workshop (2016 April 6) and the Burnaby Youth Sustainability Network workshop (2016 April 11), are reported separately in **Figure 7** (previous page), since participants were asked different types of questions related more to the implementation of the ESS. For this reason, comments related to promotion, communication, engagement, advocacy, education and research dominated the responses.

In addition to summarizing the topic of the comments, all comments were screened for possible new ideas and concerns/opportunities that may not have been captured in the ESS framework. Most comments that suggested changes to the Draft ESS were related to the *"suggested actions"* layer of the ESS Framework. This input collected during Phase 3 was used to help create the Final ESS Report.

CEEP Feedback

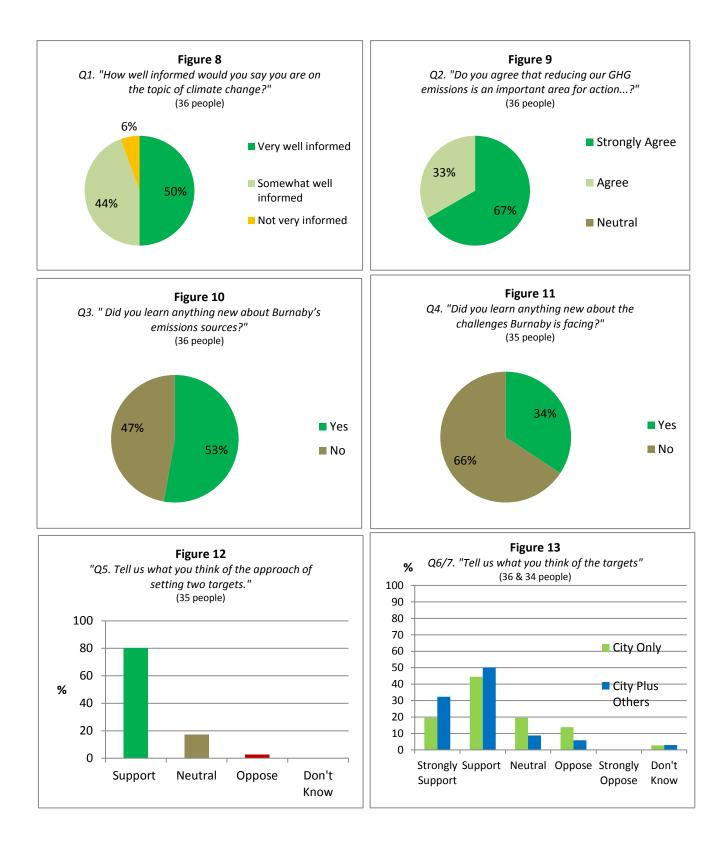
Over 1,000 people were reached through the "awareness" stream of CEEP consultation and provided the opportunity to comment. As noted above, the level of direct "engagement" on the CEEP was more modest than the ESS. This was expected, due to the more technical nature of the material, and the more detailed nature of the *"My Draft CEEP"* questionnaire. The coupling of the CEEP with the ESS during Phase 3 is thought to have contributed to a much more successful level of awareness and engagement than if the CEEP had been shared as a stand-alone initiative.

The CEEP questionnaire (see **Appendix C**) was structured somewhat differently than the ESS questionnaire, since this was the first opportunity for the public to provide feedback on the CEEP. It included more information, asked more questions, and it allowed people the opportunity to comment on targets and individual strategies.

The first two questions gauged people's awareness of climate change and support for taking action. As shown in **Figure 8** (next page), most people (94%) reported they were "somewhat" to "very" well-informed about climate change, and as shown in **Figure 9** (next page), all agreed that reducing GHG emissions is an important area for action.

Following information on Burnaby's GHG emissions today, Questions 3 and 4 asked if people learned anything new or surprising. As shown in **Figures 10** and **11** (next page), a significant number of respondents reported they did learn something new, such as surprise that transportation or buildings was such a large percentage of Burnaby's emissions, that Burnaby's per capita emissions relative to other communities was different than expected, or that Burnaby's population is predicted to grow so significantly in the future. This suggests that communicating about baseline emissions is an important component of the CEEP.





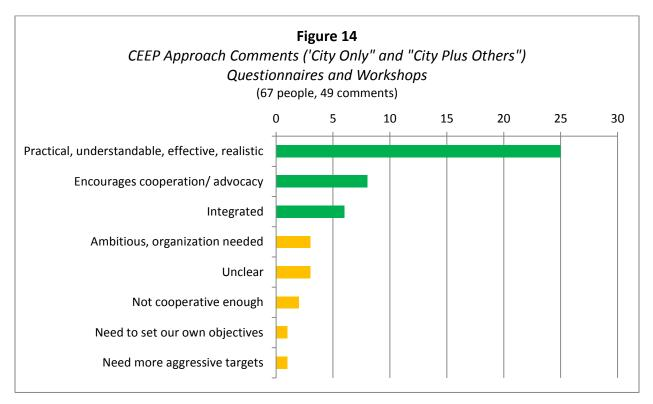


The Two-Target Approach – "City Only" and "City Plus Others"

Questions 5 (**Figure 12**, previous page) through 7 (**Figure 13**, previous page) gauged people's level of support for the targets and strategies outlined in the Draft CEEP framework. The large majority of respondents (about 80%) reported they supported the approach of setting two targets, as shown above, and there was significant support for both of the targets themselves (64% for the *"City Only"* target and 82% for the *"City Plus Others"* target). However, as discussed below, the qualitative comments revealed some concerns not evident in these initial responses.

Comments received from both *"My Draft CEEP"* questionnaire (37 people) and the three CEEP workshops (30 people) were grouped by theme and presented in **Figures 14** through **18** (below to page 24).

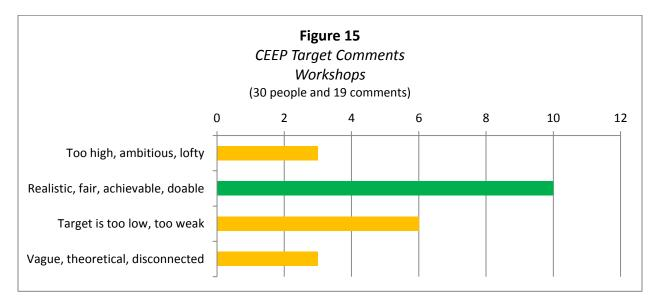
The mostly positive comments on the two target approach (*"City Only"* and *"City Plus Others"*) summarized in **Figure 14** aligns fairly well with the responses to Question 5 of the "My Draft CEEP" questionnaire on "level of support" (**Figure 12**, previous page).



The Level of the Targets

Figure 15 (next page) shows the 30 people who attended the three CEEP workshops had mixed opinions on the level of the targets (three saying "too high, ambitious, lofty", 10 saying





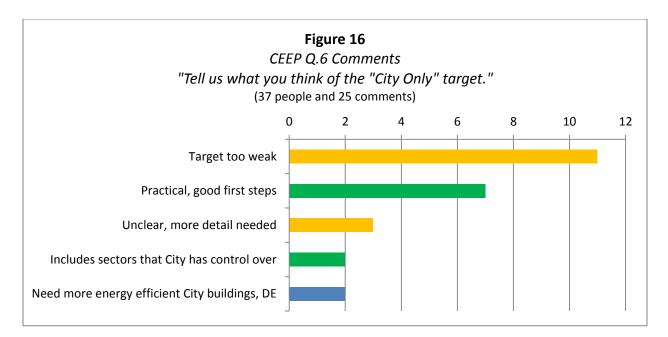
"realistic, fair, achievable, doable", six saying "too low, too weak" and three saying "vague, theoretical, disconnected").

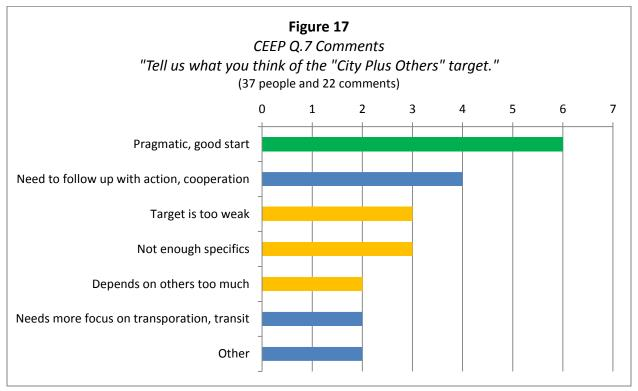
Figure 15 (above) is a reflection of the wide ranging conversations and small group discussions that took place at three CEEP workshops about setting targets. On one hand, some people noted that globally scientists are recommending very aggressive targets as necessary to avoid the most severe climate change scenarios. On the other hand, those people familiar with local government jurisdiction and limitations acknowledge the significant challenges involved in delivering on more aggressive targets, particularly because it requires people to change their behaviour on a community scale. Many people engaged in these conversations agreed it is necessary to take action and that the City's approach is pragmatic and "a good start" that can be built upon in future.

The responses to the *"My Draft CEEP"* questionnaire offer additional insight as the questionnaire asked about the two targets separately – first about the *"City Only"* target and then about the *"City Plus Others"* target. **Figure 16** (next page) shows there is some concern about the *"City Only"* target being too low even though the remainder of the comments are generally supportive.

Figure 17 (next page) shows there a higher level of support for the *"City Plus Others"* target, which is likely a recognition the *"City Plus Others"* target is larger than the *"City Only"* target.







The following points are suggested by the input received from the *"My Draft CEEP"* questionnaire responses combined with input received from the three CEEP workshops:

• It seems likely that people responded positively to the "level of support" for the two proposed targets even if they had concerns that it did not go far enough, based on the premise that it is still better to have a target even if they think it is less than ideal.



• The "City Plus Others" target likely helps to offset concerns about the "City Only" target being too low.

In conclusion, notwithstanding some of the concerns noted in these comments, the targets are consistent with the approach outlined in the CEEP, of committing to GHG reduction that is pragmatic and achievable. Including the *"City Plus Others"* target is a unique approach that can clearly distinguish where the City's influence is limited and establish a platform for advocacy and partnerships with others.

Four Sector Focused Strategies

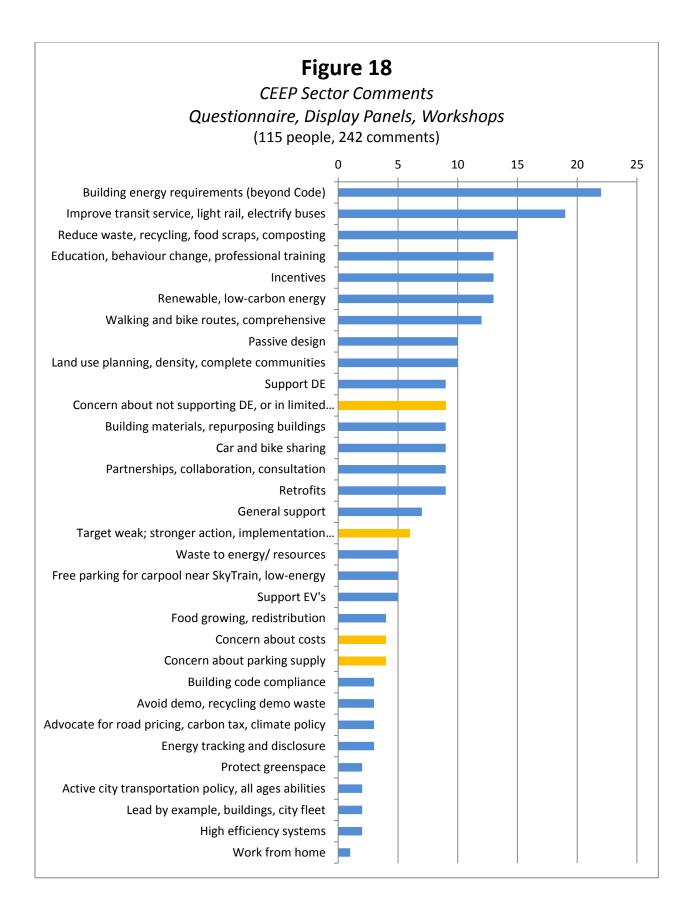
The Draft CEEP included strategies and actions in four key sectors – *Buildings, District Energy, Transportation,* and *Solid Waste.*

Questions 8 through 11 asked if people supported the strategies in each of the sectors, and invited comments. Overall, there was a very high level of support for all the strategies, with very few exceptions, as shown in **Appendix E**. As was done for the ESS comments, the CEEP comments were grouped into common themes, shown in **Figure 18** (next page). Most CEEP comments related to specific suggested actions. The top three categories of suggestions focused on requirements for energy efficiency in buildings, improving transit, and recycling and waste reduction. It is interesting to note that many of the top suggestions for the CEEP also ranked highly in the ESS comments (**Figure 6** on page 15).

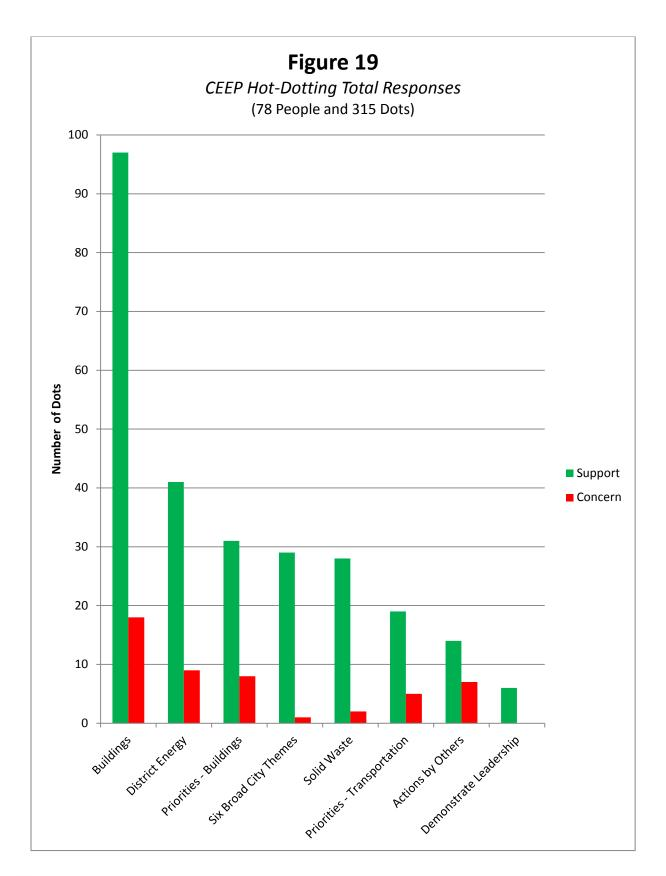
Figure 19 (on page 24) summarizes the additional input and response to the various elements of the Draft CEEP collected using CEEP "hot-dotting" activities used at various Phase 3 events (as listed in **Appendix A**) and highlights the following points:

- All elements of the Draft CEEP received significantly more support than concern.
- Buildings had significantly more support than the other three groups of sector strategies District Energy, Solid Waste, and Transportation.
- The hierarchy of priorities for *Buildings* (from highest to lowest: use land efficiently, reduce demand, use efficient systems, re-use waste heat, and use renewable energy) was strongly supported.
- The "City Only Actions" (including the four groups of sector strategies) had more support than the "Actions by Others".
- Draft CEEP structure of six broad themes was also well supported two city-wide (demonstrate leadership and compact land use) and four sectors (*Buildings, District Energy, Transportation* and *Solid Waste*).











Final CEEP Report

The input collected during Phase 3 was used to adjust the draft CEEP framework to better align with the ESS draft goals (primarily *Live, Move, Build, Conserve* and *Manage*), to create suggested actions which support the CEEP strategies, and to create the Final CEEP report.



[blank page]



Appendix A. The Mix of Techniques Used at Each Event

Method	Description	BBOT Environment Committee (Mar 16)	BCIT Eng Students (Mar 17)	BCIT Con & Env Students (Mar 30)	ESS Stakeholder Workshop (Apr 6)	BCIT Open House (Apr 8-9)	BYSN - Burnaby Youth Network (April 11)	CEEP Stakeholder Workshop (April 13)	ESS Public Drop-In Workshop (April 20)	BBOT State of the City Address (Apr 26)	SFU Science Rendezvous (May 7)	BBOT Green Talks (May 13)	Great Salmon Send-Off (May 14)	Woman2Warrior (May 15)	UDI (May 19)	Environmental Festival (May 28)	Moscrop Environment Week (June 16)
	ESS	•			•	•	•		•					•	•	•	•
	CEEP				0											•	
AWARENESS																	
Conversations	Short chats at public events about the ESS process and what the project is about.	\checkmark	\checkmark	✓	\checkmark	✓	\checkmark	\checkmark	\checkmark	\checkmark	✓	\checkmark	\checkmark	\checkmark	\checkmark	\checkmark	\checkmark
Presentations	Presentations that featured information on the Draft ESS and/or Draft CEEP frameworks, process and next steps.	\checkmark	\checkmark	\checkmark	\checkmark		\checkmark	\checkmark	✓	\checkmark		\checkmark			\checkmark		\checkmark
Plinko Trivia Game	Large Plinko rack used to engage people and select ESS-related trivia questions.										✓					\checkmark	
Email Updates	Updates sent to the over 450 people who had subscribed to the ESS e- mail list for project updates.	\checkmark				\checkmark											
Website	www.burnaby.ca/ess-input - includes background info and links to events, documents and activities.	May 17, 2013 - present															
Twitter Impressions	Text and photos issued live from events while they were happening.				\checkmark			\checkmark	✓								
InfoBurnaby	Cover story on the ESS and CEEP in the spring 2016 issue. InfoBurnaby is issued to over 96,000 homes and businesses in Burnaby.											S	pring 20	16 Editio	on		
INPUT																	
Information Displays and Brochures	Display boards used at public events.	\checkmark	\checkmark	\checkmark	\checkmark	\checkmark	\checkmark	\checkmark	\checkmark	\checkmark	\checkmark	\checkmark	\checkmark	\checkmark		\checkmark	
Webinar	Virtual meeting hosted online that included PDF information displays, hot- dotting activities, and small group discussions.			✓													
"My Draft ESS" Questionnaire	Online questionnaires.						Ма	arch 6, 2	016 – M	ay 28, 2	016						
"My Draft CEEP" Questionnaire	Mobile questionnaires taken to events on iPads.					\checkmark			✓	\checkmark	\checkmark	\checkmark	\checkmark	✓		\checkmark	
Hot-Dotting Display Panels	Green dots were used to mark items of support and red dots were used to mark items of concern. Comments about concerns were also recorded.		\checkmark	\checkmark	\checkmark		\checkmark	\checkmark	✓								\checkmark
Facilitated Small Group Discussions	Facilitated small-group discussions in which participants shared their ideas.		\checkmark	\checkmark	\checkmark		\checkmark	\checkmark	✓								\checkmark
Flash-Survey	Interactive game to collect input on the 10 draft ESS goals, supporting strategies and suggested actions.											\checkmark					
CEEP CAN Tool	Interactive community energy and emissions computer model.										\checkmark						
Scrawl Wall	People were asked to put text and images to tell us about their ideas for what they liked, are doing and how to engage in a Green Burnaby.								✓							✓	
Eco-Kids-Crafts	Kids' craft table using recycled materials, to engage children while parents participated in other activities.								✓							✓	
Green Map	Large air photo map to engage people and mark homes and places of work in Burnaby.								✓								
Community Engagement Staff	City staff who assist at events.					\checkmark			\checkmark	\checkmark	\checkmark	\checkmark	\checkmark	\checkmark		\checkmark	



[blank page]





Burnaby Environmental Sustainability Strategy

My Draft ESS Questionnaire

Thank you for getting involved!

Introduction

The City of Burnaby is on its way to becoming one of the greenest cities in the world.

The Environmental Sustainability Strategy (ESS) is a plan for Burnaby's "green" future. The ESS will build on existing success and leadership and integrate with the recently completed Social and Economic Sustainability Strategies.

We're nearing the end of the process and are now in "Phase 3: *Draft ESS*", the last phase of public consultation before the ESS is forwarded to Council for adoption. For more information on the ESS and the process, please visit <u>www.burnaby.ca/ess-input</u>.

How Was the Draft ESS Created?

To date over 2,100 people have participated in the ESS process and have contributed over 7,000 ideas that helped to shape the Draft ESS. We are excited to share the Draft ESS including its framework and priorities, with you!

To view the Draft ESS please visit: www.burnaby.ca/ess-input



Questionnaire Purpose: Are We On the Right Track?

The *framework* of the Draft ESS is organized into 10 themes, shown in the image to the right. We have drafted goals, strategies, and suggested actions for each theme based on public, stakeholder, and Steering Committee input received so far.

Before we submit the ESS to Council for adoption, we want to know if we're on the right track. This questionnaire shares the draft ESS framework of goals, strategies and suggested actions with you. Please tell us what you think!

Are the Priorities Right?

Within the Draft ESS a number of strategies and actions have been identified as the place to start work - these are called "Big Moves" and "Quick Starts". When looking at a goal, please start with these priority items and tell us what you think - are they important to you?

How to Complete the Questionnaire?

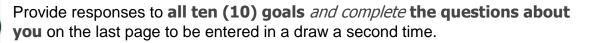
A Little or a Lot - the Choice is Yours!

We really value your time and ideas. Participants who complete the questionnaire by May 31, 2016 will be entered into a draw to win some of the **\$1,200 in prizes**.

Provide input on at least one (1) goal and complete the questions about you on the last page to be entered in a draw to win one of the following:

10 Petals of ESS Flower 10 ESS Stormtech jackets (\$120 each)

49 Strategies 1 \$49 Burnaby Farmers' Market gift certificate



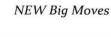
The questionnaire will take between **10 and 45 minutes** to complete, depending on how many goals you choose to provide feedback on.

Complete the Questionnaire for your Chance to Win!









"Quick Starts"

Get to know the ESS Goals

The Environmental Sustainability Strategy (ESS) is organized around 10 goals.

Which of the 10 goals matter most to you?

To begin this questionnaire, please take a moment to become familiar with the 10 ESS goals shown below, then pick the **one** that is most important to you.

You are also welcome to respond to more than one goal.

If you want to answer **all 10**, please start with GREEN.



Green 1. Healthy and resilient ecosystems.



6. Buildings and infrastructure that have a positive impact on the environment.



Prosper

 A prosperous economy that supports a healthy environment.



 A community resilient to climate change, with clean air and low carbon emissions.



8. A food system that supports healthy people, a healthy community, and a healthy environment.



 A network of compact and complete communities, within a fabric of healthy ecosystems.



9. World-leading waste reduction, diversion, and management,



 A walkable, bikeable, and transit-supported city that supports a healthy community and environment.



Manage

 Environmentally aware and engaged community working together to improve Burnaby's environmental performance.

Goal 1: Green



To view a larger version, please ask one of our event hosts for a larger version or visit <u>http://bit.ly/ESSgreen</u>.

Is the GREEN goal headed in the right direction?

1) Do you support the GREEN goal, strategy and	Strongly Oppose	Oppose	Neutral	Support	Strongly Support	Don't know
suggested actions?	0	0	0	0	0	0
2) Tell us why?						

Goal 2: Flow



To view a larger version, please ask one of our event hosts for a larger version or visit <u>http://bit.ly/ESSflow</u>.

Is the FLOW goal headed in the right direction?

1) Do you support the FLOW goal, strategy and	Strongly Oppose	Oppose	Neutral	Support	Strongly Support	Don't know
suggested actions?	0	0	0	0	0	0
2) Tell us why?						

Goal 3: Breathe



To view a larger version, please ask one of our event hosts for a larger version or visit <u>http://bit.ly/ESSbreathe</u>.

Is the BREATHE goal headed in the right direction?

1) Do you support the BREATHE goal, strategy	Strongly Oppose	Oppose	Neutral	Support	Strongly Support	Don't know
and suggested actions?	0	0	0	0	0	0
2) Tell us why?						

Goal 4: Live




To view a larger version, please ask one of our event hosts for a larger version or visit <u>http://bit.ly/ESSlive</u>.

Is the LIVE goal headed in the right direction?

1) Do you support the LIVE goal, strategy and	Strongly Oppose	Oppose	Neutral	Support	Strongly Support	Don't know
suggested actions?	0	0	0	0	0	0
2) Tell us why?						

Goal 5: Move




To view a larger version, please ask one of our event hosts for a larger version or visit <u>http://bit.ly/ESSmove</u>.

Is the MOVE goal headed in the right direction?

1) Do you support the MOVE goal, strategy and	Strongly Oppose	Oppose	Neutral	Support	Strongly Support	Don't know
suggested actions?	0	0	0	0	0	0
2) Tell us why?						

Goal 6: Build




To view a larger version, please ask one of our event hosts for a larger version or visit <u>http://bit.ly/ESSbuild</u>.

Is the BUILD goal headed in the right direction?

1) Do you support the BUILD goal, strategy and	Strongly Oppose	Oppose	Neutral	Support	Strongly Support	Don't know
suggested actions?	0	0	0	0	0	0
2) Tell us why?						

Goal 7: Prosper




To view a larger version, please ask one of our event hosts for a larger version or visit <u>http://bit.ly/ESSprosper</u>.

Is the PROSPER goal headed in the right direction?

Strongly Oppose	Oppose	Neutral	Support	Strongly Support	Don't know
0	0	0	0	0	0

Goal 8: Nourish



To view a larger version, please ask one of our event hosts for a larger version or visit <u>http://bit.ly/ESSnourish</u>.

Is the NOURISH goal headed in the right direction?

1) Do you support the NOURISH goal, strategy	Strongly Oppose	Oppose	Neutral	Support	Strongly Support	Don't know
and suggested actions?	0	0	0	0	0	0
2) Tell us why?						

Goal 9: Conserve

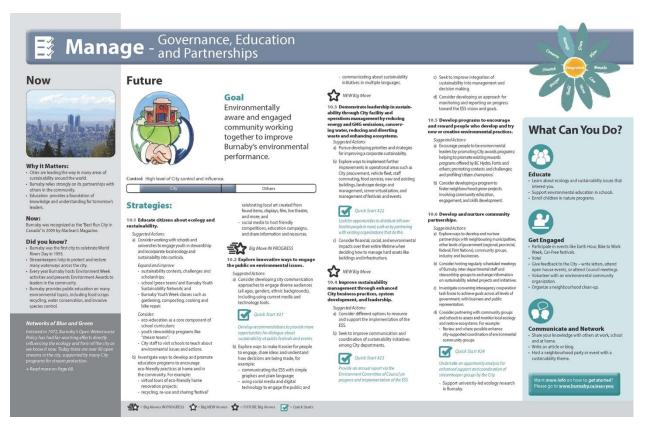


To view a larger version, please ask one of our event hosts for a larger version or visit <u>http://bit.ly/ESSconserve</u>.

Is the CONSERVE goal headed in the right direction?

1) Do you support the CONSERVE goal, strategy	Strongly Oppose	Oppose	Neutral	Support	Strongly Support	Don't know
and suggested actions?	0	0	0	0	0	0
2) Tell us why?						

Goal 10: Manage



To view a larger version, please ask one of our event hosts for a larger version or visit <u>http://bit.ly/ESSmanage</u>.

Is the MANAGE goal headed in the right direction?

1) Do you support the MANAGE goal, strategy and	Strongly Oppose	Oppose	Neutral	Support	Strongly Support	Don't know
suggested actions?	0	0	0	0	0	0
2) Tell us why?						

Thank you for your feedback!

If you would like to be entered into our prize draw, please complete all questions below.

Your responses to these questions will be kept confidential.

Have you got involved in the ESS process before?

- Yes
- 🛛 No

What is your relationship to Burnaby?

Please check all that apply. This question is mandatory.

- I live here
- □ I work here
- □ I go to school here
- □ I work for the City of Burnaby
- □ Other, please specify....

Enter the Prize Draw!

To be entered into the prize draw, please provide the following information.

Name:

Street address:

E-mail or phone number:

Check here to receive email updates about the ESS.

Help us understand the results better

To help us understand how representative this survey response is for Burnaby, we're collecting age information. Please help us out by responding to the following:

Please indicate your age group:

- Under 18 years
- □ 18 to 24 years
- □ 25 to 34 years
- □ 35 to 44 years
- □ 45 to 54 years
- □ 55 to 64 years
- □ 65 and older
- □ Prefer not to answer



Burnaby Community Energy and Emissions Plan

My CEEP Questionnaire

Thank you for getting involved!

Introduction

Burnaby's **Draft Community Energy and Emissions Plan (CEEP)** is a plan to reduce the community's overall energy use and greenhouse gas (GHG) emissions, in order to address climate change, improve local air quality, save money, and improve health and community livability.

The Draft CEEP:

- supports many of the goals of the Draft Environmental Sustainability Strategy (ESS) as well as the Economic and Social sustainability strategies (please visit <u>www.burnaby.ca/ess-input</u> for more information on the Draft ESS);
- focuses on four key sectors: Buildings, Transportation, District Energy and Solid Waste; and
- includes targets for GHG reduction along with goals, strategies and actions.

Please visit <u>www.burnaby.ca/ess-input</u> for more information on the Draft CEEP and the related Draft ESS.

Questionnaire Purpose: Are We On the Right Track?

Before we finalize the CEEP and submit it to Council for approval, we want to know if we're on the right track.

The CEEP questionnaire has two parts:

- Part 1 Burnaby Emissions & Draft Reduction Targets: (10 mins)
- Part 2 Draft Strategies to Reach the Targets: (5 mins each sector or 20 mins in total)

Please tell us what you think!

The questionnaire should take between **15 and 30 minutes** to complete, depending on how many questions you choose to respond to. After completing **Part 1**, you can

submit your response, or continue on to answer one or more of the **Part 2** questions on the four sectors. The choice is yours!

Complete the Questionnaire for your Chance to Win!

We really value your time and ideas. If you complete the questionnaire by May 31, 2016 you will be entered into a draw to win some of the **\$1,100** in prizes!

Provide responses to the general **Part 1** questions to be entered in a draw to win one of the following prizes:

<u>6 Broad City Themes</u> **6 ESS Eco-messenger bags** (\$35 each)

Provide responses in **Part 2** to at least one of the 4 sectors - buildings, desitrict energy, transportation and solid waste and you will be entered in a draw for the following prizes:

<u>4 Sectors - Buildings, District Energy, Transportation and Solid Waste</u> **4 ESS Stormtech jackets** (\$120 each) **4 tickets** to the *Burnaby Blues and Roots Festival* (\$280) **4 compost bins** (\$40 each)

BONUS! Burnaby is also seeking feedback on the final Environmental Sustainability Strategy. For more chances to win fabulous prizes, consider filling in the ESS questionnaire after the CEEP survey!

Part 1. (10 minutes)

BURNABY TODAY

Climate change is one of the most pressing challenges currently faced by society. Burning fossil fuels, including for heating our homes and businesses and powering our cars and trucks, is one of the main sources of greenhouse gas (GHG) emissions, a key driver of climate change. Burnaby's Community Energy and Emissions Plan (CEEP) will help to reduce our community's GHG emissions and meet other goals like improving local air quality, saving money, and improving heath and community livability.

Why Does It Matter?

- Climate change is one of the most pressing global issues of our time.
- We are already experiencing the effects of climate change, from more wildfires to intense storms to summer droughts.
- We can do many things locally to help.

Additional Benefits

- Reducing air pollution can improve air quality and also help to make us healthier.
- Improving transportation choices can help everyone get around Burnaby safely.
- Reducing energy use helps Burnaby businesses and residents save money.

1) How well informed would you say you are on the topic of climate change?

- □ Very well informed
- Somewhat well informed
- Not very informed
- Don't know

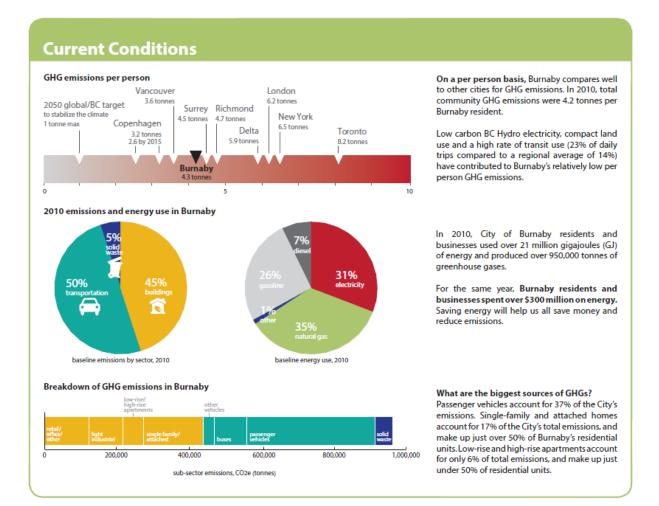
2) Do you agree that reducing our GHG emissions is an important area for action on the part of the City, our partners and our citizens?

- □ Strongly agree
- □ Agree
- Neutral
- Disagree
- Strongly disagree
- Don't know

Tell us why or why not:

Burnaby Today

Please take a look at this information and then answer the question below.



3) Did you learn anything new about Burnaby's emissions sources?

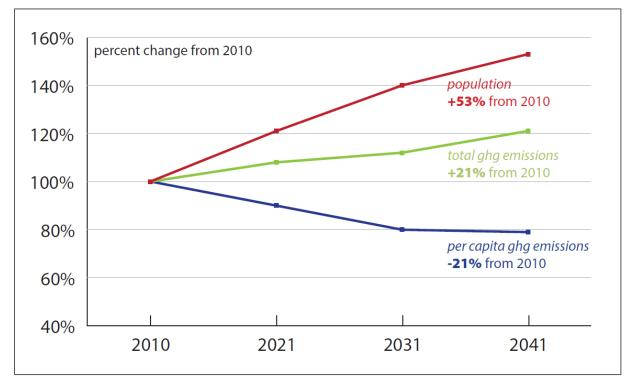
- □ No, they are about what I expected.
- Yes, I was surprised to learn that... (please comment below)

Burnaby's Challenge

Burnaby has made great progress in wise energy use and emissions management, particularly with compact land use planning around SkyTrain stations. However, the City also faces several challenges in reducing total community emissions over time, which require careful consideration:

- Significant population growth (120,000 more people by 2041) see graph below (red line at the top).
- Limited control of several key ways to reduce energy and emissions, such as improving transit service and vehicle efficiency standards.
- Limited local government resources, both human and financial.

Reducing total community emissions, even as Burnaby's population grows.



Burnaby's challenge is to reduce community emissions, even as our population grows (over 50% by 2041 as shown by the **red line** at the top). Even with each person forecast to produce fewer emissions in the future (a reduction of more than 20% by 2041 as shown by the **blue line** at the bottom), the City's total emissions are estimated to increase (by over 20% by 2041 as shown by the **green line** in the middle).

4) Did you learn anything new about the challenges Burnaby is facing?

- □ No, it's about what I expected.
- □ Yes, I was surprised to learn that... (please comment below)

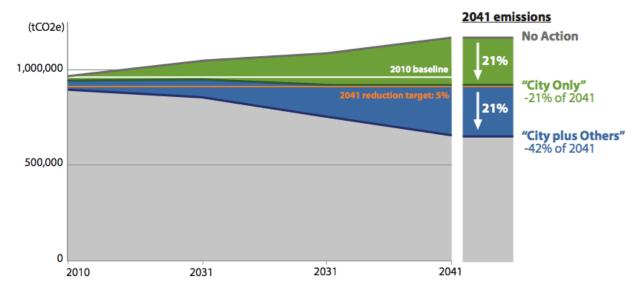
MEETING THE CHALLENGE

Reducing energy use and emissions is a shared responsibility and requires effort from the federal and provincial governments, regional organizations like TransLink, the business community, the City of Burnaby and citizens. The CEEP is a plan for the community (City, residents, businesses) to all take action.

How was the recommended target set?



Burnaby's recommended targets



What do the CEEP Targets mean?

The primary "**City Only**" target that Burnaby is committing to, in areas the City has control over, is a **5%** reduction in emissions by 2041 compared to 2010. This may sound like a 'small' target but it means that, by 2041, projected emissions will be

reduced by **over 20%**. This is a big reduction, as shown in the green band on the right hand side of the 'wedge' graph (previous page).

A second target, "City Plus Others", shows how much emissions could be reduced if other agencies also took action alongside the City. The "City Plus Others" target shows that with this cooperation we could reduce community emissions by **over 40%** in total.

Each of these targets would contribute about equally to a projected GHG reduction by the year 2041, as shown in the 'wedge' graph on the previous page.

Estimated per capita emissions (tonnes per person)



As shown above, emissions can also be calculated per-person (per year). Today, average **per-person emissions** in BC's communities are approximately 5 tonnes and in Burnaby they are 4.3 tonnes. Per-person emissions could be reduced to 2.6 tonnes with "**City Only**" actions, or further to 2.0 tonnes with "**City Plus Others**" actions. The BC target is 1.0 tonne per person by 2050.

Please answer the following questions on the proposed approach and the proposed targets.

Approach

Burnaby's approach of setting two targets is unique. A "**City Only**" target and a further "**City Plus Others**" target makes it clear how the City can take action and how others can take action.

5) Tell us what you think of the approach of setting two targets.

5a) Do you support this two target approach ("City Only"	Strongly Oppose	Oppose	Neutral	Support	Strongly Support	Don't know
and "City Plus Others")?	0	0	0	0	0	0
5b) Tell us why or why not?						

Targets

The "**City Only**" target calls for a 5% reduction in GHGs by 2041 (compared to 2010), which amounts to reducing total projected community emissions by over 20% in 2041. The City has control over these actions.

The City's proposed reduction target is based on a strategic approach that includes six city themes – two city-wide and four sectors (**Buildings**, **District Energy**, **Transportation** and **Solid Waste**).

City-Wide

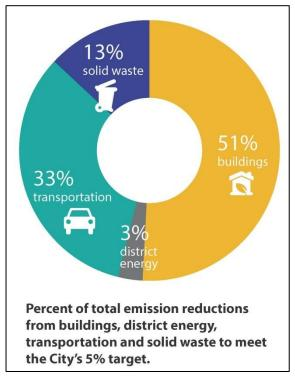
- 1. Continue to **Demonstrate Leadership** on energy and emissions through city initiatives and civic facilities like the energy efficiency features included in the Tommy Douglas Library.
- 2. Continue the City's commitment to planning **Complete Communities** and transit-oriented development.

Four Sectors

- 3. Achieve high energy performance in new **Buildings** and encourage energy upgrades in existing buildings.
- 4. Continue to pursue **District Energy** in large redevelopments.
- 5. Support a multi-modal **Transportation** system that encourages walking, cycling and public transit.
- Continue to increase Solid Waste diversion like recycling, food scraps and yard waste.

More specific details on the proposed strategies for each of these sectors are provided in Part 2 of this questionnaire.

It is estimated that the total net cost to the community (all of us in total - residents, businesses, the City and others) of the proposed "**City Only**" target would be a



savings of \$1 for every tonne of GHGs we reduce. Cost savings in some areas like more energy efficient buildings and reduced travel would offset costs in other areas like district energy, vehicle electrification, and waste.

6) Tell us what you think of the "City Only" target.

6a) Do you support this target?	Strongly Oppose	Oppose	Neutral	Support	Strongly Support	Don't know	
	0	0	0	0	0	0	

6b) Tell us why or why not?	

The "**City Plus Others**" target calls for further reduction in GHGs by 2041, which amounts to reducing total community emissions by over 40% in 2041. Reaching this target would depend on actions by other levels of government as well as the City.

"Others" would include action by the federal and provincial governments, TransLink, BC Hydro, Fortis, and financial institutions. For example, others could:

Buildings

- Improve energy performance in the National Energy Code and BC Building Code
- Develop an energy efficiency "Reach Code"
- Provide rebates for home energy upgrades
- Require home energy EnerGuide labels when houses are sold
- Provide incentives for EnergyStar new homes
- Improve heating, hot water and appliance efficiency standards/regulations
- Provide utility programs to help commercial customers reduce energy use
- Enable national benchmarking programs (e.g. Portfolio Manager)
- Provide financing for energy efficient construction and upgrades

Transportation demand management

- Develop a regional parking strategy
- Adopt a regional road pricing strategy
- Bring in distance-based insurance

Transit improvements

- Ensure stable and increasing public transportation funding
- Upgrade to a Frequent Bus Network or Bus Rapid Transit

Improve the regional cycling network and infrastructure

Vehicle efficiency and fuel switching

- Improve vehicle fuel efficiency standards
- Continue the electric vehicle incentive programs
- Install fast-charge electric vehicle charging infrastructure
- Improve low-carbon fuel standards

7) Tell us what you think of the "City Plus Others" target.

7a) Do you support this target?	Strongly Oppose	Oppose	Neutral	Support	Strongly Support	Don't know
	0	0	0	0	0	0

7b) Tell us why or why not?	

Part 2. (5 minutes per sector or 20 minutes in total)

Part 2 of the questionnaire will ask for your feedback on the four CEEP sectors shown below.

Buildings	District Energy	Transportation	Solid Waste
Achieve high energy performance in new Buildings and encourage energy upgrades in existing buildings.	Continue to pursue District Energy in large redevelopments.	Support a multi-modal Transportation system that encourages walking, cycling and public transit.	Continue to increase Solid Waste diversion like recycling, food scraps and yard waste.

How do you want to complete this questionnaire?

You can choose to skip this section (the next six (6) pages) or share your thoughts on one or more of the sectors.

BUILDINGS

The CEEP proposes **City** strategies for BUILDINGS. Buildings represent Burnaby's biggest opportunity for reducing greenhouse gas emissions (51% of the **City Only** target).



To reduce energy use and emissions from buildings, the **City** strategies would place a higher priority on reducing demand for energy by encouraging compact neighbourhoods, more energy efficient buildings and better building design. The Plan also calls for the investigation of re-using waste heat (through District Energy) and adding renewable energy supplies.

8) Tell us what you think of the following strategies the City could use to reduce energy use and emissions produced by BUILDINGS.

8.1) Use policies to encourage:	Strongly Oppose	Oppose	Neutral	Support	Strongly Support	Don't know
 energy efficient building types and locations; and density and mixed use in town centres and areas well served by transit. 	0	0	0	0	0	0
8.2) Meet updated building code requirements for new	Strongly Oppose	Oppose	Neutral	Support	Strongly Support	Don't know
building energy performance.	0	0	0	0	0	0
8.3) Encourage new building design and	Strongly Oppose	Oppose	Neutral	Support	Strongly Support	Don't know
construction to be more energy efficient than required in the BC Building Code, including using passive design, improved building envelope design and efficient heating and cooling systems.	0	0	0	0	0	0

Appendix C

8.4) Develop programs and incentives to encourage	Strongly Oppose	Oppose	Neutral	Support	Strongly Support	Don't know
residents, businesses and building owners to improve energy efficiency when renovating buildings.	0	0	0	0	0	0
8.5) Develop policies and programs to measure and	Strongly Oppose	Oppose	Neutral	Support	Strongly Support	Don't know
communicate how much energy a building uses (for example using energy audits and EnerGuide labels or building benchmarking).	0	0	0	0	0	0
8.6) Encourage more re-use and recycling of building	Strongly Oppose	Oppose	Neutral	Support	Strongly Support	Don't know
materials when a building is being torn down.	0	0	0	0	0	0
8.7) Encourage using renewable energy in	Strongly Oppose	Oppose	Neutral	Support	Strongly Support	Don't know
buildings, like solar power/heat, geothermal heat (ground heat), and re- using waste heat from nearby sources.	0	0	0	0	0	0
Do you have any comments about one or more of these strategies?						
8.8) Are there any other BUILDING strategies the City should consider?						

DISTRICT ENERGY

The CEEP also proposes **City** strategies for DISTRICT ENERGY. Using District Energy to heat our buildings could further reduce our building-related greenhouse gas emissions (an additional 3% of the reduction).

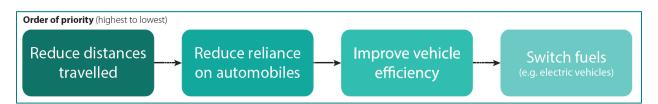
District Energy is a heating system (central plant) that supplies heat to multiple buildings linked together by underground pipes carrying heated water. The energy source can be natural gas, waste heat (from sewers or other sources), biomass (waste wood), solar or geothermal (heat in the ground). These systems can be more efficient than heating buildings individually, and, when a low-carbon fuel source is used, also reduce GHG emissions.

9) Tell us what you think of the following strategies the City could use to reduce energy use and emissions by using DISTRICT ENERGY.

9.1) Continue to investigate District Energy opportunities in large new developments.	Strongly Oppose	Oppose	Neutral	Support	Strongly Support	Don't know
	0	0	0	0	0	0
9.2) Encourage using waste heat from sources like	Strongly Oppose	Oppose	Neutral	Support	Strongly Support	Don't know
industrial sites and sewers.	0	0	0	0	0	0
9.3) Encourage low-carbon fuel sources for existing or	Strongly Oppose	Oppose	Neutral	Support	Strongly Support	Don't know
new District Energy systems.	0	0	0	0	0	0
9.4) Consider requiring or encouraging heating/cooling	Strongly Oppose	Oppose	Neutral	Support	Strongly Support	Don't know
systems in new developments that allow for future connection to a District Energy system.	Ο	0	0	0	0	0
Do you have any comments about one or more of these strategies?						
9.5) Are there any other DISTRICT ENERGY strategies the City should consider?						

TRANSPORTATION

The CEEP also proposes **City** strategies for TRANSPORTATION. Over a third of our proposed emission reductions (33% of the **City Only** target) could come from improving our transportation options.



The transportation strategies build on Burnaby's leadership in creating compact neighbourhoods where travel distances are shorter and walking, biking and transit are options to using the car. By reducing the demand for driving, emissions from transportation drop substantially. For those areas where walking, biking and transit are not easy to use, encouraging car share programs and electric vehicle charging stations could help reduce the energy used and emissions produced by our community's cars and trucks.

The transportation approach focuses on areas that the City can improve. More bus service, for example, is an action taken by "Others" like TransLink and the Province.

10) Tell us what you think of the following strategies the City could use to reduce energy use and emissions by using TRANSPORTATION.

10.1) Develop a Transportation Plan that emphasizes citizens' ability to move comfortably around Burnaby at any age as a pedestrian, cyclist, transit user or mobility scooter user.	Strongly Oppose	Oppose O	Neutral O	Support	Strongly Support	Don't know O
10.2) Continue to develop and improve Burnaby's	Strongly Oppose	Oppose	Neutral	Support	Strongly Support	Don't know
comprehensive pedestrian connections and cycling network.	0	0	0	0	0	0
10.3) Partner with school board, community groups,	Strongly Oppose	Oppose	Neutral	Support	Strongly Support	Don't know
businesses, business associations and the police to foster and support a culture of walking and cycling throughout all parts of the city.	0	0	0	0	0	0

Appendix C

10.4) Improve the transit experience in Burnaby, like more bus stops and more shelters and bus priority measures.	Strongly Oppose	Oppose	Neutral O	Support	Strongly Support	Don't know O
10.5) Encourage electric vehicles by:	Strongly Oppose	Oppose	Neutral	Support	Strongly Support	Don't know
 Developing policies and programs that encourage electric vehicle use. Requiring or encouraging electric vehicle charging stations in new developments. Exploring partnerships to install publicly accessible electric vehicle charging stations. 	Ο	0	0	0	0	0
10.6) Encourage and develop partnerships to	Strongly Oppose	Oppose	Neutral	Support	Strongly Support	Don't know
expand car-sharing opportunities.	0	0	0	0	0	0
10.7) Encourage local businesses to provide	Strongly Oppose	Oppose	Neutral	Support	Strongly Support	Don't know
programs and incentives for sustainable transportation like discounted transit fares and showers and lockers for cyclists.	0	0	0	0	0	0
10.8) Develop a comprehensive, city-wide	Strongly Oppose	Oppose	Neutral	Support	Strongly Support	Don't know
plan for parking that explores the use of a range of options like adding parking meters, reducing parking, and introducing parking permits.	0	0	0	0	0	0
Do you have any comments about one or more of these strategies?						
10.9) Are there any other TRANSPORTATION strategies the City should consider?						

SOLID WASTE

The CEEP also proposes **City** strategies for SOLID WASTE. Although solid waste is something we need to tackle together as a region, there are steps Burnaby can take to reduce our emissions (13% of the **City Only** target).

The Solid waste approach is for the **City** to continue implementing its part of the regional waste management plan, including expanding food scrap and yard waste collection to apartment buildings and businesses.

11) Tell us what you think of the following strategies the City could use to reduce energy use and emissions by reducing SOLID WASTE.

11.1) Continue to demonstrate leadership at City Hall with expanded recycling, and through partnerships in the community, like extending food scraps programs with community partners.	Strongly Oppose	Oppose	Neutral	Support	Strongly Support	Don't know
	0	0	0	0	0	0
11.2) Continue taking municipal actions in Metro	Strongly Oppose	Oppose	Neutral	Support	Strongly Support	Don't know
Vancouver's Integrated Solid Waste Management Plan to reach a regional diversion rate of 80% by 2020. For example, expand the food scraps and yard waste collection program to apartment buildings and look for opportunities to divert waste from construction sites.	0	0	0	0	0	Ο
Do you have any comments about one or more of these strategies?						
11.3) Are there any other SOLID WASTE strategies the City should consider?						

Other Ideas and Comments

12) Are there other energy and GHG reduction strategies or actions that you would like the City of Burnaby to consider?

13) Please provide any **other** comments **you may have** on the Burnaby CEEP.

Thank you for your feedback!

If you would like to be entered into our prize draw, please complete all questions below.

Your responses to these questions will be kept confidential.

What is your relationship to Burnaby?

Please select all that apply. This question is mandatory.

- □ I live here
- I work here
- □ I go to school here
- □ I work for the City of Burnaby
- □ Other, please specify...

Enter the Prize Draw!

To be entered into the prize draw, please provide the following information.

Name:

Street address:

E-mail or phone number:

Help us understand the results better

To help us understand how representative this survey response is for Burnaby, we're collecting age information. Please help us out by responding to the following:

Please indicate your age group:

- □ Under 18 years
- □ 18 to 24 years
- □ 25 to 34 years
- □ 35 to 44 years
- □ 45 to 54 years
- □ 55 to 65 vears
- □ 65 and older
- □ Prefer not to answer

Version: 2016 Apr 4

Questions

We welcome questions, comments, and feedback.

- ecoplanning@burnaby.ca
- · 604-294-7400
- http://www.burnaby.ca/ ess-input

Submit your Feedback

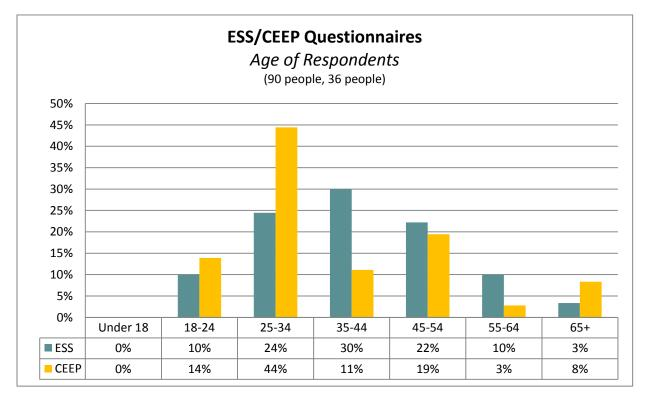
Please send your feedback by May 31 to:

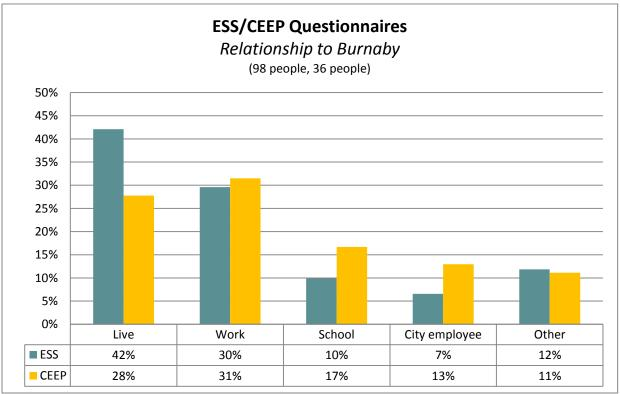
ecoplanning@burnaby.ca

or

4949 Canada Way, Burnaby, British Columbia, V5G 1M2

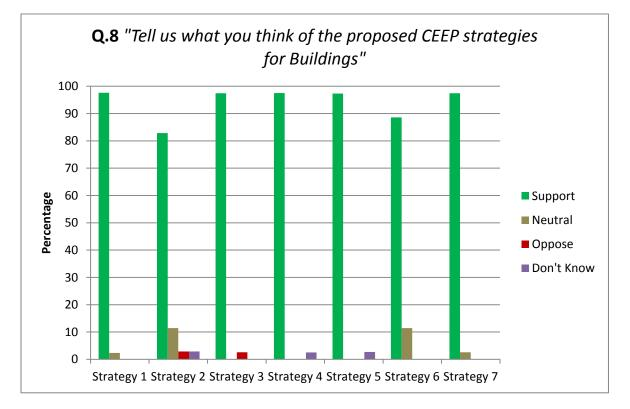
Appendix D. Who Answered the Questionnaires







Appendix E.



Additional CEEP Questionnaire Responses

