BURNABY FIRE DEPARTMENT ANNUAL REPORT 2023





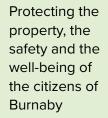
Acknowledgment

Burnaby is located on the ancestral and unceded homelands of the həndəminəm and Skwxwu7mesh Sníchim speaking peoples. We are grateful for the opportunity to be on this territory.

Cover photo: Edmonds Street fire (Courtesy of Shane Mac



BURNABY FIRE DEPARTMENT PRIMARY RESPONSIBILITIES



Providing all-hazards emergency response and rescue services, including motor vehicle incident rescue and hazardous material response Providing comprehensive fire safety services

Providing fire code inspections and enforcement

Providing community education and support Providing a high level of first response emergency medical care

Providing major emergency and disaster response Fulfilling legislative responsibilities governing the operation of the Fire Department as required under the authority given by the British Columbia Fire Services Act, the Burnaby Fire Services Bylaw, British Columbia Fire Code and other related acts





FIRE CHIEF'S MESSAGE

The Burnaby Fire Department has proudly been serving the City and its citizens since 1911. Our mission is to protect the lives and property of our citizens through the reactive emergency response operations of firefighting, rescue and medical aid and the proactive engagements of fire prevention, inspections, code enforcement and safety education.

The Burnaby Fire Department is the third-largest fire department in British Columbia, with 338 employees serving a population of 278,505 ¹ and protecting 98.6 square kilometres. The City includes four major quadrants, each consisting of a dense town centre area, high and low-density residential, large commercial and industrial business districts and significant dedicated parkland and green spaces.

The department is made up of five divisions, each staffed with highly trained and extremely motivated members focused on protecting our city. The City appreciates the commitment and efforts of our department members in supporting our citizens and enabling the excellent work of our first responders. Each division within the department is critical to our collective success. These divisions include:

- » suppression » administration
- » prevention » mechanical
- » training

The Burnaby Fire Department takes great pride in the many traits that make us a leading communitybased service organization. These include:

- » an outstanding commitment to quality customer service
- » our belief that we are an important part of our community
- » our dedication to improving the safety and quality of life for the City's residents and visitors

Our department has a long-standing history of providing quality service and programs to the community. We remain committed to providing enhanced customer care services in the future through enhanced collaborative community interaction with the City of Burnaby and Burnaby Firefighters Association Local 323.

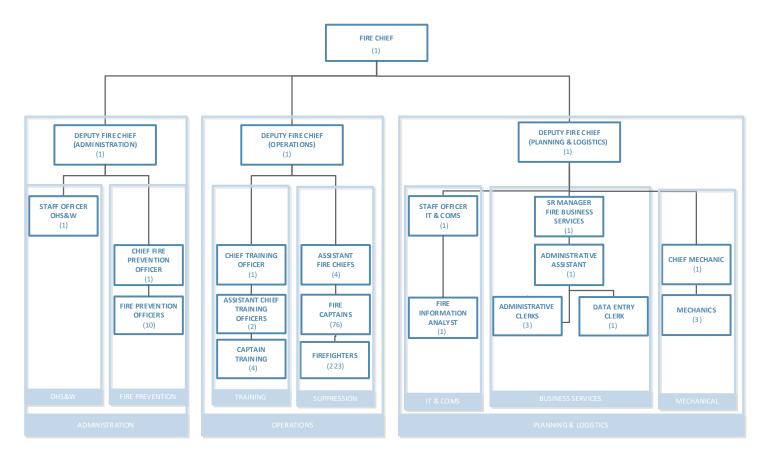
We're ready to respond to your needs with trust, integrity, respect, teamwork and professionalism.

BOWCOC

Chris Bowcock Fire Chief

1. Population projected by BC Stats.

DISTRIBUTION OF PERSONNEL | TOTAL PERSONNEL 338







PROMOTIONS

Deputy Fire Chief Mike Beauregard

Staff Officer Heather Wilson

Assistant Chief Training Officer Dan Monk

Captain – Public Education Officer Paul Rushton

Captain – Fire Prevention Joe Tylor

Fire Captain

Kevin Allegretto Jeremy Bain Wayne Bradford Steven Brewer Danny Ciolfitto **Brad Dairon** Jason Fahlman Scott Frizzel **Kevin Galick Daniel Johnston** Jodi Kabernick Greg McCarron Craig McDiarmid Michael McDonnell Brad McLean Gus Miller **Evan Myers** Mike Nijjer Steven Pavan **Dillon Peters Christopher Reed** Toby Roach Colby Rope Mark Scott Navi Sekhon **Robert Senjack** Jeff Skinner Niel Stevenson Jeff Swecera Niall Thompson Greg Volk **Darren Wallsmith** Travis Weir Sean Wilson Ryan Young

NEW HIRES

Spring Hires

Noah Bank Brian Giorgio Andrew Greer Matt Hague Jake Hill Matt Vela

Fall Hires

Bhupi Banga Alissa Betts Scott Coy Steven Ferdinandi Jacob Johnston Stephanie Legebokoff Ryan McNabb Nick Meisner Mackenzie Millward Dmytro Mozolevskyi Brad Peters Matthew Smigel Mackenzie Smith John Standerwick Marcus van der Sande

RETIREMENTS

Dean Stroup (June 14, 1993-March 30, 2023)

Darrel Guerrier (October 2, 1995-March 30, 2023)

Keith Holm (October 2, 1995-March 30, 2023)

Wade Robertson (October 2, 1995-March 30, 2023)

John Wiesner (March 15, 1999-March 30, 2023)

Todd Wynes (January 1, 1995-March 31, 2023)

Kelly Meredith (October 2, 1995-April 27, 2023)

Rob Hourigan (September 5, 1995-July 25, 2023)

Trent Collison (October 5, 1992-December 29, 2023)

PASSING

Raymond Sawada (January 9, 2017-April 10, 2023)

LONG SERVICE AWARDS

30 years

Rick Crema Miles Ritchie Dean Stroup Daniel Walton

25 Years

Darren Babey Jason Barfoot Doug Buckoll Randy Ferrara David Hetherington Ian Hetherington Patrick Hu Michael Main Lorenzo Pettenon Vance Procyk Scott Ruddy Heather Wilson Steven Wolfe

20 years

Kevin Allegretto Steven Brewer Christina Carrasco Danny Ciolfitto Brad Dairon Greg McCarron Mike Nijjer Steven Pavan Mark Scott Navi Sekhon Jeff Swecera Sean Wilson

15 years

Shane Biglow **Brent Braeder Tyler Bruce** Jason Copeland **Derek Cousins** Andrew Dempsey Paul Dooling Jordan Fahr Tim Hill Justin McQueen Matt Nerreter John Panichelli Hughe Rose **Ryan Ross** Adam Scoble Peter Vall



FIRE STATIONS AND APPARATUS DEPLOYMENT

Fire Station No. 1 | 4867 Sperling Avenue

Engine 1 Engine 21 (reserve) Engine 22 (reserve) Engine 23 (reserve) Engine 25 (reserve) Ladder 4 (reserve) Rescue 1 Rescue 2 Command 1 Fire Chief (Car 30) DFC Ops (Car 31) DFC Admin (Car 32) DFC P/L (Car 33) Staff Officer OHS & W (Car 34) Staff Officer IT (Car 46) Mechanical logistics 1(Car 35) Mechanical logistics 2 (Car 36) Command 2 (Car 37) Fire Investigator's van (Car 38) Training (Car 39) Crew transport vehicle (Car 40) Public education (Car 42) Emergency command vehicle ECV tow unit (Car 45) Wildland trailer Heavy rescue trailer Equipment trailer Wildland equipment trailer Wildland equipment trailer Boat trailer Forklift

2021 Spartan/Smeal 1995 Spartan/Saulsbury 1995 Spartan/Saulsbury 2006 Spartan/Smeal 2000 Spartan/Smeal 55 Ft Ladder 2000 Spartan/Smeal 100 Ft Ladder 2008 Spartan/SVI 2008 Spartan/SVI 2017 Freightliner/HUB 2022 Ford F150 Crew Pickup 4WD 2019 GMC 1500 Crew Pickup 4WD 2015 Ford F150 Crew Pickup 4WD 2015 Ford F150 Crew Pickup 4WD 2015 Ford F150 Crew Pickup 4WD 2009 Ford Flex 2015 Ford F350 Crew Pickup 4WD 2006 Ford F350 Pickup 4WD 2006 GMC Yukon 4WD 2013 Nissan NV3500 Van 2012 Ford Explorer SUV 2009 Ford E350 11 Passenger Van 2002 Ford E250 Cargo Van 2004 ITB Command Center Trailer 2008 Ford F550 4WD 2003 Wells Cargo 2003 Wells Cargo 2016 Continental 2021 Cargo Mate 2022 Cargo Mate 2021 Marine Master (WC-1) 1998 Toyota

Fire Station No. 2 | 7578 Edmonds Street

Engine 2	2010 Spartan/Smeal
Ladder 2	2006 Spartan/Smeal 100 Ft Platform
Hazmat 1	2003 Ford/ITB Van
Hazmat trailer	2003 Wells Cargo

Fire Station No. 3 | 6511 Marlborough Avenue

Engine 31	2010 Spartan/Smeal
Engine 32	2019 Spartan/Smeal
Ladder 3	2014 Spartan/Smeal 100 Ft Platform

Fire Station No. 4 | 2326 Duthie Avenue

Engine 4	2021 Spartan/Smeal	
Watercraft (car 41)	2001 Ford E250 Cargo Van	
Boat trailer	2008 Highliner (WC-2)	
Water craft 1	2022 Rescue-One	
(16 ft Aluminum) – Burnaby Lake		
Water craft 2	2008 Polaris	
(14 ft inflatable)		

Fire Station No. 5 | 4211 Hastings Street

Engine 52010 Spartan/SmealLadder 52021 Spartan/Smeal 100 Ft PlatformTechnical rescue1999 GMC 1-Ton Cube Van(Car 43)2PR van (Car 44)1991 Chevrolet Van

Fire Station No. 6 | 3620 Brighton Avenue

Engine 6	2010 Spartan/Smeal
Ladder 6	2006 Spartan/Smeal 100 Ft Platform

Fire Station No. 7 | 3151 Gilmore Diversion

Engine 7	2008 Spartan/Smeal
Emergency 1	2021 Ford/Hub 4WD
Emergency 2	2003 Ford/Hub 4WD CAFS
Flatdeck trailer	2005 20Ft Double A
Wildland UTV	2017 John Deere Gator 4WD
All-terrain vehicle	2005 Polaris Ranger 4WD

No. 8 Fire Station | 9055 University High Street

Engine 8

2006 Spartan/Smeal







TYPE OF INCIDENT RESPONSES 2023

Building fire	290
Vehicle fire	80
Other fires (rubbish, bush, grass, etc.)	1,344
Accidental alarm	1,169
False alarm	1,234
Public service	1,889
Motor vehicle incidents	1,124
Medical emergencies	9,505
Total	16,635




ALARM RESPONSE COMPARISON 2021–2023

	2021	2022	2023
Fire	3,119	3,789	4,117
Public service	1,832	2,139	1,889
Medical emergency	6,828	8,714	9,505
Motor vehicle incidents	1,118	1,072	1,124
Total	12,897	15,714	16,635



TOTAL INCIDENT RESPONSES BY TYPE




2023 EXPENDITURES AND REVENUES

Expenditures	
Administration division	\$2,046,482
Suppression division	\$53,950,764
Mechanical division	\$2,760,126
Training division	\$1,061,985
Prevention division	\$2,343,837
Total	\$62,163,194
Revenues	
Request Building Inspection Service	(\$9,645)
Permits	
Fire protection systems	(\$234,731)
Combustible liquid tanks	(\$4,283)
Other	(\$606)
Fire Safety Plan reviews and other reports	(\$24,952)
Recovery general (external)	(\$57,485)
Assets and discard materials	(\$556)
Transfer from stabilization funding	(\$1,416,400)
Transfer from Casino Fund	(\$1,430,897)
Grant federal	(\$3,914,800)
Total	(\$7,094,355)
2023 net expenditures	\$55,068,839

2023 population Per capita cost 55,068,839 278,505 \$198







STAFF TRAINING HOURS

Administrative	
Chief Training Officer	1,880
Assistant Chief Training Officer 1	1,880
Assistant Chief Training Officer 2	280
Training Officer(s)	6,368
Day shift training	
340 days x 1.5 hours x 52 firefighters	26,520
Night shift training	
350 days x 1.5 hours x 52 firefighters	27,300
Specialty training	
Hazmat	
8 firefighters x 46 sets x 6 hours x 4 shifts	8,832
Technical rescue	
8 firefighters x 46 sets x 6 hours x 4 shifts	8,832
6 firefighters x 8 hours x 11 days	
Tech Master – THARRP course	528
Rescue task force	
8 firefighters x 46 sets x 6 hours x 4 shifts	8,832
Driving training	·
Driving training 16 firefighters	11,200
C	11,200
Driver trainer instruction	
16 firefighters x 40 hours	680
Dept Instructor Trainer	40
Recruit training	
21 recruits, 40 hours x 9 weeks	7,560
Probationary training	
On shift training	2,829
(16 - fall 2022, 6 - spring 2023, 15 - fall 2023)	
1 year probationary exams (22 x 3 hours)	66
Fire Officer I	
13 firefighters x 40 hours Module 1	520
13 firefighters x 60 hours Module 2	780
Dept. FO Instructional time	412
Fire Officer II	
27 firefighters x 40 hours Module 1	1,080
27 firefighters x 60 hours Module 2 (plus exams)	1,701
Watercraft/Watercraft Instructor	.,
	240
6 firefighters x 40 hours	240
Fire Service Instructor	
7 firefighters x 3 days x 10 hours	210
First Responder	
Recertification	
67 firefighters x 5 hours	335
FR scope of practice update	
303 firefighters x 3 hours	909

I.T. Officer Training

7 firefighters x 10 hours	70
Hazmat Technician 8 firefighters x 40 hours	320
SCBA x 3 Pro Transition	020
Trainer Orientation 19 x 2 hours	38
Suppression introduction 303 x 1 hour	303
Suppression training 303 x 3 hours and 303 x 2 hours	1,515
Suppression sign-off 303 x 1/2 hours	151
SCBA Technician training 20 firefighters x 8 hours	160
Wildland	
303 firefighters x 2 hours - Company Training	606
Fire Officer Instructor	
2 firefighters x 40 hours	80
Acquired structure scenario training	
303 firefighters x 1.5 hours x 2 events	910
Live fire company training	
303 firefighters x 3 hours	909
Auto extrication training	
303 firefighters x 3 hours	909
Company fire ground survival	
303 firefighters x 2 hours	606
Mental health training	
Resilient Minds 8 x 24 hours	192
Command staff professional development	
3 firefighters x 2 hours x 12 sessions	72
Recruitment and Diversity, Equity,	
and Inclusion (DEI) portfolio	
Candidate Info Sessions 15 x 1 hour	15
TIWG meetings	12
DEI committee meetings	12
Post-secondary job fairs 2 Training Officers x 8 hours x 2 events	32
Special Events (workshop, learning session, public/city)	13
Fire Academy Presentations 8 x 1.5 hours	12
BFD Youth Academy	
5 days x 10 hours x 3 Training Officers	150
Burnaby Public Safety Committee Presentation	3
Station Tours	
59 tours x 2 hours	118

Total training hours127,022



PREVENTION DIVISION SUMMARY OF ACTIVITIES

Inspectio	ns	
Building pro	gress / final occupancy inspection	28
Pre final FP	O building commercial	61
Business lic	ense	941
Care facility		31
Daycare		44
Fire-function	nal test of life safety	72
Fire inciden	t reviewed or investigated	71
High-rise in:	spection	149
Low-rise ins	pection	336
Routine insp	pection	413
Re-inspection	ons	590
School insp	ection	38
Sprinkler lic	ense	172
Warehouse	inspections	219
Total		3,165

Plan checking

Total	799
Alternative solution report	16
Permits review	415
Plan review	180
Fire safety plans / PIPMS complete	188

Permits issued

Training courses Public education	20 18
Total	77
Storage tank removal (residential)	41
Storage tank removal (commercial)	11
Storage tank installation (residential)	0
Storage tank installation (commercial)	2
High / low hazard fireworks	5
Burning	18









MAJOR FIRES

Date	Property Class	Fire Loss	Value at Risk
January 29, 2023	Residential	\$3,696,900	\$3,696,900
May 2, 2023	Residential	\$510,000	\$3,372,290
July 15, 2023	Residential	\$2,061,500	\$3,723,000
July 20, 2023	Residential	\$700,000	\$120,000,000
July 28, 2023	Residential	\$3,190,551	\$3,190,551
August 17, 2023	Residential	\$3,254,200	\$3,223,200
August 26, 2023	Residential	\$1,396,200	\$3,516,800
October 13, 2023	Special properties and transportation	\$2,500,000	\$5,788,000
October 18, 2023	Residential	\$10,869,000	\$10,869,000
November 7, 2023	Residential	\$1,253,000	\$1,253,000
December 6, 2023	Residential	\$805,000	\$188,000,000
Total		\$30,236,351	\$346,632,741

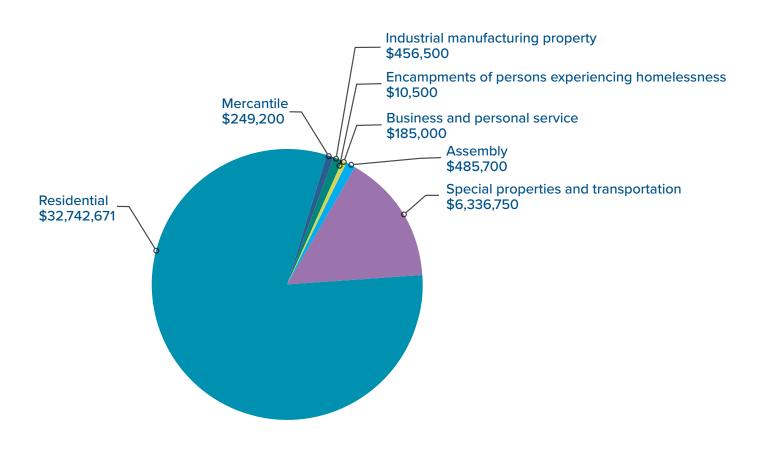
18th Avenue fire

10 4 11

FIRE LOSS BY CLASSIFICATION

Class	Fires	Fire Loss	Value at Risk
Assembly	7	\$485,700	\$7,044,788,740
Business and personal service	2	\$185,000	\$39,638,400
Encampments of persons experiencing homelessness	3	\$10,500 -	\$160,909,000 -
Industrial manufacturing property	5	\$456,500	\$215,386,303
Institutional	-	-	-
Mercantile	15	\$249,200	\$7,320,155,731
Residential	99	\$32,742,671	\$14,523,127,642
Special properties and transportation	427	\$6,336,750	\$61,704,821,497
Storage properties	-	-	-
TOTAL	558	\$40,466,321	\$91,008,827,313

TOTAL FIRE LOSS BY CLASSIFICATION



BURNABY FIREFIGHTERS' CHARITABLE SOCIETY

The Burnaby Firefighters Charitable Society is supported by over 330 dedicated members who raise money for our community and other non-profit organizations. The constant dedication from our membership allows us to provide support to people in our community every day by volunteering our time to assist those in need.

We know that protecting a community is not just about keeping lives and property safe but also helping people in need daily. Especially those dealing with health problems, disabilities, poverty, abuse, hunger, and other challenges. The Burnaby Firefighters Charitable Society raises funds to provide sizeable donations to many charitable and community organizations. We support Burnaby-based charities and other organizations in the lower mainland that share the same mission.



2023 Critical Programs delivered by Burnaby's Firefighters

Nutritional Snack Program

In September 2005, the Burnaby Firefighters Charitable Society initiated a nutritional snack program at two of Burnaby's elementary schools and a community centre. In 2023, the program has expanded to include a total of 40 schools and 4 community centres in the city. Schools having a high proportion of students seeking nutritional support as a major concern, are provided nutritious snacks on a regular basis that are purchased and delivered by Burnaby's Firefighters. The teachers have reported great results from this simple program. Children are more focused and learning in the classroom has improved. We hope to continue to expand this program to other schools that are identified as having similar challenges.

High School Cardio-Pulmonary Training Program

For many years, the Burnaby Firefighters Charitable Society has supported and provided cardio-pulmonary training (CPR) with Burnaby Firefighters teaching students in Burnaby's High Schools this important and critical life-saving skill.

CPR is a proven hands-on technique that can double a person's chance of survival from cardiac arrest. If CPR is started within four minutes of collapse and defibrillation is provided within 10 minutes, a person has a 40% chance of survival.

With over 20 years teaching in the Burnaby School District, our program has now expanded to all 8 of Burnaby's High Schools, with approximately over 1500 students receiving first-aid certificates a year.

Notable Donations by Burnaby's Firefighters

\$133,000	Burnaby Hospital Foundation	\$10,000	PALS Autism Society
\$100,000	BC Cancer Foundation	\$10,000	Leukaemia and Lymphoma Society
\$100,000	Burnaby Firefighters Snack Food Program	\$10,000	Harmony for All
\$50,000	Muscular Dystrophy Canada	\$6,500	KidSport British Columbia
\$27,000	Richmond Sockeyes Scholarship Fund	\$6,000	Pat Quinn Legacy Fund
	in Memory of firefighter Ray Sawada	\$5,000	Coldest Night of the Year
\$25,000	BC Special Olympics	\$3,000	Burnaby Neighbourhood House
\$20,000	Variety Children's Charity	\$2,500	BC & Alberta Guide Dogs
\$15,000	CKNW Kid's Fund	\$2,500	Burnaby Dry Grad Donations
\$15,000	Royal Columbian Hospital Foundation	\$1,250	BC Lung Association
\$15,000	BC Burn Fund	\$1,000	Greater Vancouver Food Bank
\$13,000	28 x \$500 Burnaby Student Bursaries	\$1,000	MADD Canada
\$10,000	Michael J. Fox Foundation for Parkinson's Research	\$1,000	IAK Foundation
		\$ 580,0	000 Total

